Introduction

This is a <u>solar charge controller 20A ~30A</u> that have automatic max. power point tracking function with high efficiency that almost 30%~60% higher than traditional charge controller. It also features the functions of system voltage auto recognition, wide rang of PV input ,charge for all kinds of battery,automatic discharge control,RS 232 / LAN communication function and so on. It is very higher product for solar market with its best partner <u>I-P-TPI2 model Inverter/Charger/UPS</u>.

Feature

- 1.MPPT charge mode, conversion efficiency upto 99%
- 2.12V/24V/48V system auto recognize;
- 3. Wide range of PV input with max. is DC150V.
- 4. Unlimited parallel connection
- 5. Journal function, Save function set, Date, time, Generating capacity and so on.
- 6.Charge mode: three stages (fast charge ,constant charge ,floating charge) .It prolongs service life of the batteries .
- 7.Discharge mode: ON/OFF mode, double time control mode,PV voltage control mode ,PV voltage+time delay mode and so on .
- 8.Recommended battery types: sealed lead acid, vented, gel, NiCd battery. Other types of the batteries can also be defined.
- 9.Most information could be provide by LCD and LED like: model no.,PV input voltage,battery type,battery voltage,charging current,charging power,working status and so on. Also customer's information like company name,website and logo can be added into Solar Eagle software.
- 10.RS232 and LAN communication port. IP and Gate address could be user define it satisfy global area. And communication protocol can be provided to help customer manage all information .
- 11. The upper computer software is displayed in 11 languages, it could show work status and set parameters of the discharge system.
- 12. With intelligent design, the device can be upgraded online lifelong.
- 13.Adopting the well-known brand components, the devices can suffer the temperature not less than 105°C. The service life is designed to use for 10 years in theory.
- 14. Compliance with the 2002/95/EC environment protecting demand, doesn't include the Cadmium, hydride and fluoride etc material
- 15.Equipment integrity: controller + CD-ROM(microcomputer software) + communication wire + temperature sensing wire+Anderson terminals;
- 16.CE,ROHS certifications approved.

Parameter

MODEL:I-P-SMART2-20A/25A/30A - SERIES		20A	25A	30A	
Charge Mode		Maximum Power Point Tracking			
Discharge Mode		Intelligent control			
System Type		12V 24V 48V Automatic recognition			
Soft Start Time		≤10S			
Dynamic Response Recovery Time		500us			
Conversion Efficiency		≥96.5%,≤99%			
PV Modules Utilization Rate		≥99%			
INPUT CHARACTERIS	STICS				
MPPT Working Voltage and Range	12V system	DC18V~DC150V			
	24V system	DC34~DC150V			
	48V system	DC65~DC150V			

	12V system	DC16V				
Low Voltage Input Protection Point	24V system	DC30V				
	48V system	DC60V				
	12V system	DC22V				
Low Voltage Input Recovery Point	24V system					
	48V system	DC34V DC65V				
Max. DC Voltage	40V System	DC160V				
	Protection Point					
Input Overvoltage Protection Point Input Overvoltage Recovery Point						
Max. PV Power	12V system	286W	357W	429W		
	24V system	572W	715W	858W		
	48V system	1144W	1430W	1716W		
CHARGE CHARACTE		114400	143000	17 10 00		
CHARGE CHARACTE	RISTICS	Cooled lood sold	vontod	Cal NiCd		
Selectable Battery	Types	Sealed lead acid		· ·		
-		battery(Default type is GEL battery) Constant charge charge, voltage range between				
		Constant charge	User-defined constant/floating charge voltage range between			
Other types of Batt	ery Setting		priminge v	DC15 (based on 1 pcs		
			12V batte			
Datham Toma Cattin	_	12V/24V/48V	Cambualla			
Battery Type Settin	g	SYS	Controller and upper monitor			
		1 2) (/2 4) (/4 6) (Three Stages :Fast			
Charge Type		12V/24V/48V		onstant charge/Floating		
		SYS	charge			
Rated Output Curre	nt	20A	25A	30A		
Current-limiting Protection		25A	30A	35A		
Temperature Factor		±0.02%/°C				
Temperature Compensation		14.2V-(The highest temperature-25°C)*0.3				
Output Ripples(peak)		200mV				
Output Voltage Sta	bility Precision	≤±1.5%				
Charge voltage Peak-Peak Ripple		200mV				
Charger voltage acc	curacy	≤±1.5%				
DISCHARGE CHARA	•	•				
Setting Control		Controller or LAN				
Max discharge curr	ent	30A				
Max discharge pow		420W	840W	1680W		
Discharge protection		fuse 40A*2		•		
		On in morning ,off in morning / On in night ,off in				
Double-time contro	I	night				
ON / OFF mode	ON / OFF mode		OŇ / OFF			
PV voltage control		PV voltage on,PV voltage off				
PV voltage / time delay control		PV voltage on,time delay off				
Discharge voltage protection		Output off when it under setting voltage; Factory set is 10.5 .(Note : set based on 1 battery)				
COMMUNICATION P	ORT					
RS232 Communicat		Chose COM communication				
LAN Communication		Set IP and Gate address for controller and solar eagle ;Then chose TCP communication				
PROTECTIONS		eagle , men chos	be ICP CO	iiiiiiuiiicatiUII		
L. NOTECTIONS						

Input Low Voltage Protection			
Input Overvoltage Protection	Chack the infantant characteristics		
Input Polarity Reversal Protection			
Output Overvoltage Protection	Check the in/output characteristics		
Output Polarity Reversal			
Protection			
Short-circuit Protection	Recover after eliminating the Short-circuit fault, no problem for long term Short-circuit		
Temperature Protection	95℃		
Temperature protection	Above 85°C,decrease the output power, decrease 3A per degree.		
OTHER PARAMETERS			
Noise	≤40dB		
Thermal methods	Forced air cooling, fan speed rate regulated by temperature, when inner temperature is too low, fan ran slowly or stop; when controller stop working, fan also stop ran.		
Environment Protection	World brand raw materials. Compliance with EU standards. Meet the 2002/95/EC without cadmium hydride, fluoride, peculiar smell and toxic substances. All rated temperature of electrolytic capacitors not less than 105°C		
PHYSICAL			
Measurement DxWxH (mm)	270*185*90		
N.G(kg)	2.1		
G.N(kg)	2.4		
Color	Blue/Green (optional)		
Safety	CE, RoHS, PSE,FCC		
EMC	EN61000		
Type of Mechanical Protection	IP21		
ENVIRONMENT			
Humidity	0~90%RH (no condense)		
Altitude	0~3000m		
Operating Temperature	-20°C ~ +40°C		
Storage Temperature	-40°C ~ +75°C		
Atmospheric Pressure	70~106kPa		

Note: OEM and ODM service are provided. The 36V/72V/96V model also can be custom made for you.

Product Parts

NO.	Quantity	Description
1	1 pc	<u>Charge controller</u>
2	2 pc	Gallow pulley (For install the controller on the wall)
3	4 set	Screw (For install the controller on the wall)
4	1 pc	232 turn to RJ45 communication cable
5	1 pc	User manual
6	1 pc	Temperature sensing wire
7	2 pc	Fuse wire



I-Panda'



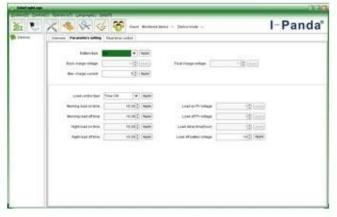


Upper Computer

Package

Upper Computer Software and Test Software



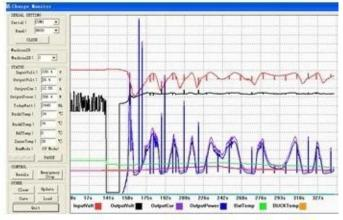


The interface of upper computer software working state

The interface of upper computer software parameter setting state

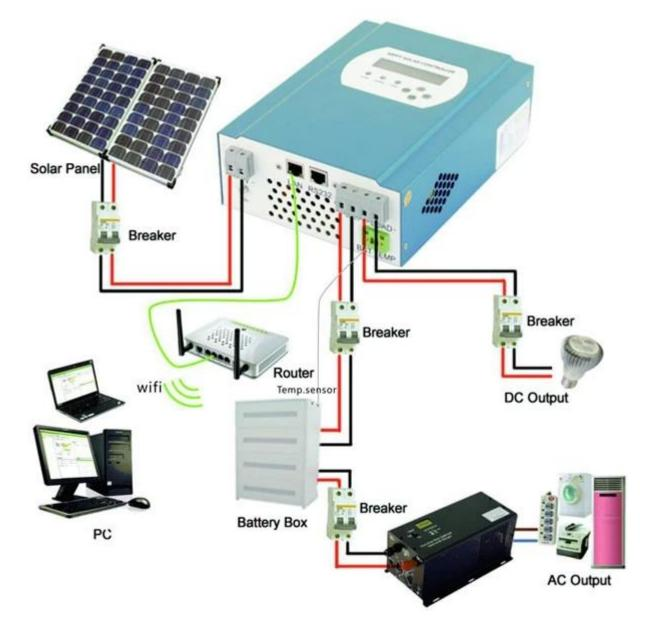


Upper computer software on/off interface and generating capacity record clean interface



The interface of test software working state

MPPT Connection



Certificates

ISO2008

ISO2004

<u>CE</u>

FCC

ROHS

Service and Contact

- 1. OEM and ODM orders are provided.
- 2. Power solution consult available based on technical group
- 3. 24 months warranty; 3 to 10 years extended
- 4. Free technical study and discussion on products are provided every year.