Description

This e-SMART MPPT (maximum Power Point Tracking) solar charge controller is a smart solar controller with 12v/24v/48v automatic recognition function, smart charging and discharging function, three stages charging function to protect battery. It can increase 30%~60% efficiency than traditional PWM controller. It supports many kinds of batteries. It also have RS232 communication function.

Features

- 1. MPPT charging mode, peak efficiency up to 99%, <u>saving 30%~60% solar panel</u> than traditional PWM controller.
- 2. DC12V/24V/48V battery system automatic recognition, users can use it in different system conveniently.
- 3. Maximum PV input voltage up to DC100V.
- 4. Three stages charge: fast charge(MPPT), constant voltage charge, floating charge, It can protect batteries well .
- 5. Three option of discharge: on mode and off mode and PV voltage(solar) control mode.
- 6. Users can choose 4 kinds of commonly standard batteries(Sealed lead acid, Vented, Gel, NiCd). Other kinds of batteries can be defined by users.
- 7. Digital tube can display battery voltage and charging current. The software can display various parameters such as model number, PV input voltage, battery type, battery voltage, charging current, charging power, working condition.
- 8. RS232 communication, we can offer communication protocol also, it's convenient for user's integration management.
- 9. This controller can be paralleled infinitely.
- 10. CE and RoHS Certifications are approved. We can help clients to approve other certifications.
- 11. 2 years warranty; 3~10 years extended technical service.

Parameters

MPPT solar controller modes□		15A	20A	25A	30A	40A		
I-P-e-SMART-12V/24V/48V-series								
Charge mode	er point tracking)							
Charge method	Three stages: consta	PT),constant v	PT),constant voltage,floating charge					
System type	DC12V/24V/48V	Automatic recognition						
System voltage	12V system	DC9V~DC15V						
	24V system	DC18V~DC30V						
	48V system	DC36V~DC60V						
Soft start time	12V/24V/48V system	≤3S						
Dynamic response	12V/24V/48V system	E00us						
recovery time	12 V/24 V/40 V System	DUUUS						
MPPT efficiency	12V/24V/48V system	≥96.5%,≤999	%					
INPUT CHARACTERIS	STICS							
MDDT working	12V system	DC14V~DC100V						
MPPT working voltage range	24V system	DC30~DC100V						
	48V system	DC60~DC100V						
Low input voltage	12V system	DC14V						
Low input voltage protection point	24V system	DC30V						
	48V system	DC60V						
Low input voltage Recovery point	12V system	DC18V						
	24V system	DC34V						
	48V system	DC65V						
High input voltage protection point	12V/24V/48V system	DC110						


High input voltage	12) //2 4) //40) /	D.C.1.0.0\/						
recovery point	12V/24V/48V system	DC100A						
Maximum PV power	12V system (W)	213	284	355	426	568		
	24V system (W)	426	568	710	852	1136		
·	48V system (W)	852	1136	1420	1704	2272		
CHARGE CHRECTRESTICS								
Selectable Battery								
Types	12V/24V/48V system	Sealed lead	acid, Vente	ed, Gel, Ni	iCd battery			
(Default Gel	12V/24V/48V System	(Other types	of the bat	teries also	o can be defi	ined)[
battery)								
Constant Voltage	12V/24V/48V system	Please check the charge voltage according to the battery type						
Floating Charge	12V/24V/48V system	form	K the thary	je voitage	according to	o the battery type		
Voltage	1							
Rated Input Current	12V/24V/48V system	15A	20A	25A	30A	40A		
Current-limit	12V/24V/48V system	204	25A	30A	35A	45A		
Protection	12 V/24 V/40 V System	ZUA	ZJA	DUA	DJA.	HJA		
	12V/24V/48V system	±0.02%/℃						
Temperature	12V/24V/48V system	14 2V (The I	niahast tam	noraturo	25°€*0.3			
Compensation	12 V/24 V/40 V System	14.2 V-(1116 1	ilgilest tell	iperature	-25 C)*0.5			
Output	12V/24V/48V system	200mV						
Ripples(peak)	12 V/2 + V/ + O V 3 y 3 t C 111	2001111						
Output Voltage								
Stability	12V/24V/48V system	≤±1.5%						
Precision								
Output Discharge Ch								
Output voltage		Base on battery voltage						
Low voltage output		Default 10.5V; Recovery 11V; It can be adjustable.						
Protection point		·						
I		30A						
•		On mode, Off mode, PV voltage control mode						
Output control set mode		Controller button or PC software						
Display		1						
	LED digital tube display		Battery voltage, Charge current					
LED light display		Charging indicator light, LOAD indicator light						
PC[communication	port[]	RS232						
Protection								
Low input voltage pr		Check the input characteristics						
High input voltage p		Check the input characteristics						
Charge overpower p		yes						
Discharge low voltage protection		yes						
Discharge high current protection		yes						
Temperature protec	yes							
Other Parameters								
Noise		≤40dB		-				
Thermal heat-dissipating method		Itself cooling Fan cooling						
Components		Imported material With EU standards.						
		CE\FCC\RoHS						
Physical Property 160*60								
` '		205*168*60						
package size D x W x H(mm)		265*196*110						
N.G(KG)		1.8kg						
G.N(KG)		2kg						
Mechanical Protection	IP25							
Environment		la . a a a / = · · · ·						
Humidity 0~90%RH (no condense)								

Altitude	0~3000m
Operating Temperature	-20°C ~ +50°C
Storage Temperature	-40°C ~ +75°C
Atmospheric Pressure	70~106kPa

Products Package

Number	quantity	Items included
1	1 pc	Controller color (blue or green is optional OEM ODM order is highly welcome)
2	2 pc	Hangers (used for controller hanging on the wall)
3	4 set	Screw
4	1 pc	RJ45 to RS232 cable
5	1 pc	Battery temperature sensor wire
6	2 pc	Fuse[]DC output[]
7	1 pc	User instruction[]manual[]
8	1 pc	CD



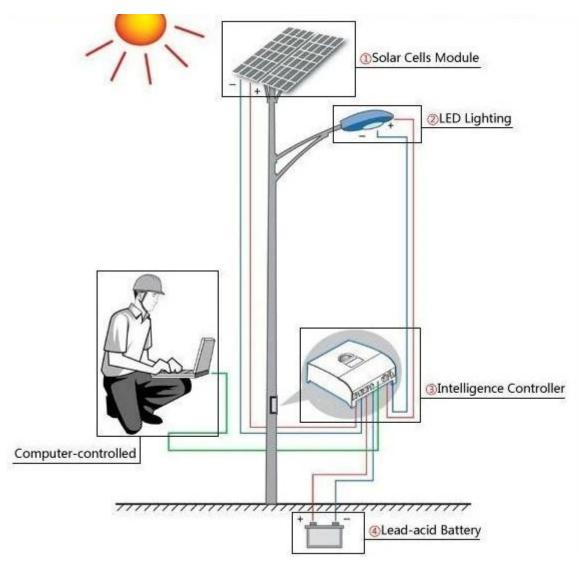






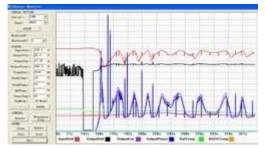
Application





Controller PC upper software and testing software





Information display and parameter setting



